

World University Rankings. Tokyo 2012.

























About me

Phil Baty Rankings Editor












Times Higher Education

The global authority on higher education, in print and on-line,















TSL Education



















Why Rank? Globalisation

4 million internationally mobile students – 7 million by 2020

200+ branch campuses

40 per cent of research papers published by world top 200 universities are internationally co-authored









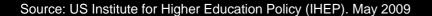


Why rank? Rankings perform a helpful function

"Rankings... encourage institutions to move beyond their internal conversations to participate in broader national and international discussions"

"Rankings... foster collaboration, such as research partnerships, student and faculty exchange programmes"

"Rankings prompt change in areas that directly improve student learning"







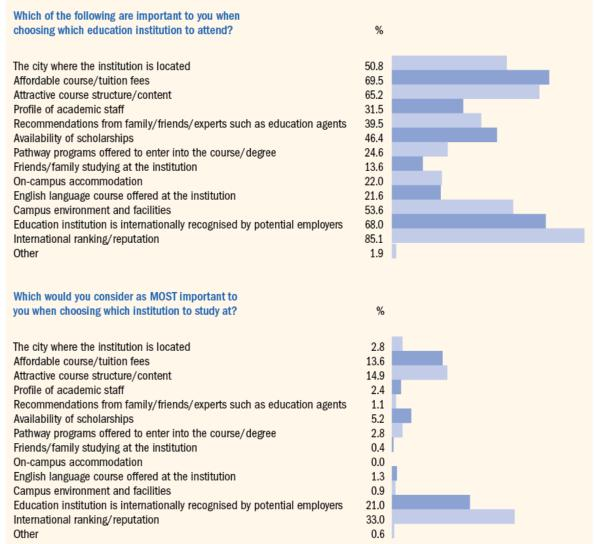




Growing influence among students



REPUTATION, REPUTATION, REPUTATION



Source: IDP research, October 2012



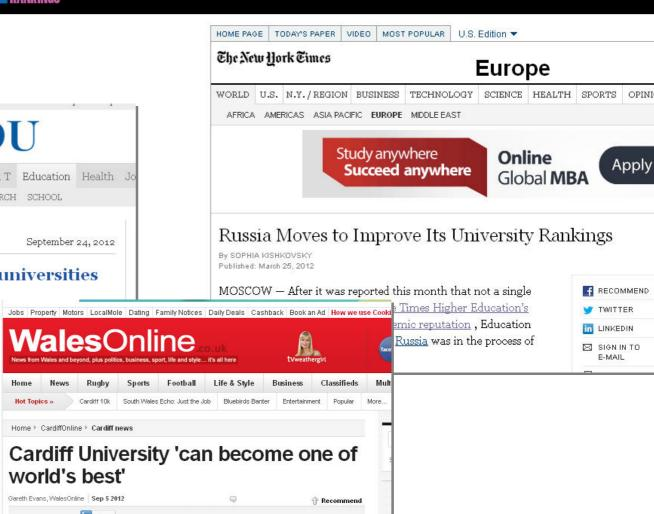




















Times Higher Education's responsibility



"The responsibility weighs heavily on our shoulders. We are very much aware that national policies and multi-million pound decision are influenced by the rankings... We feel we have a duty to improve how we compile the rankings...

"We believe that universities deserve a rigorous, robust and transparent set of rankings – a serious tool for the sector, not just an annual curiosity."









A new ranking system for a new era.













What makes a great university?











The four key pillars:

Teaching



Knowledge Transfer



Global outlook



Research



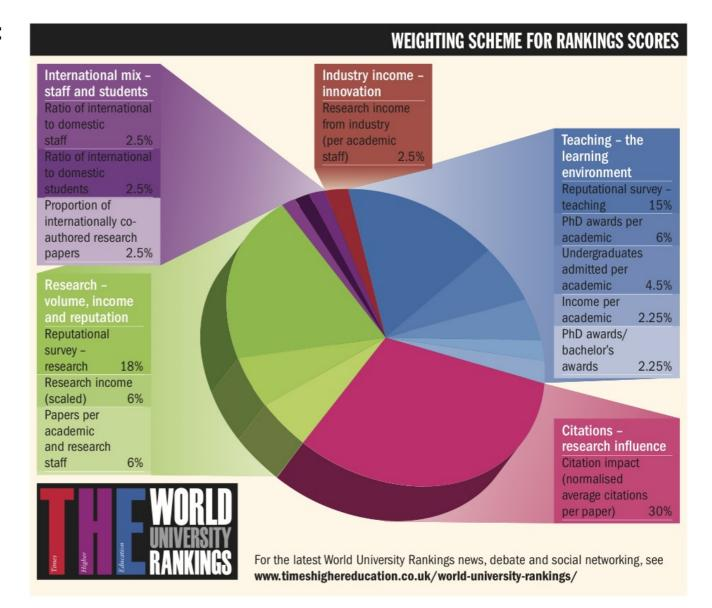








World University Rankings: Methodology











Reactions to the World University Rankings methodology

"Times Higher Education rankings – now increasingly seen as the gold standard."

Ferdinand Von Prondzynski, Vice Chancellor, Robert Gordon University

"The new methodology employed by Times Higher Education is less heavily weighted towards subjective assessments of reputation and uses more robust citation measures. This bolsters confidence in the evaluation method."

Steve Smith, Vice Chancellor, Exeter University

"I congratulate THE for reviewing their methodology to produce this new picture of the best in higher education."

David Willetts, UK minister for universities

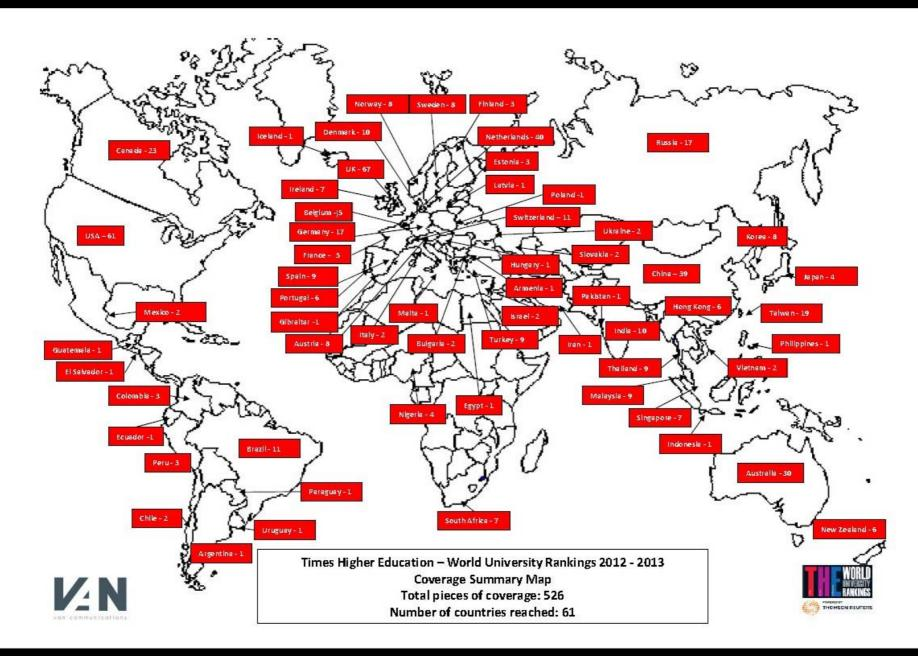










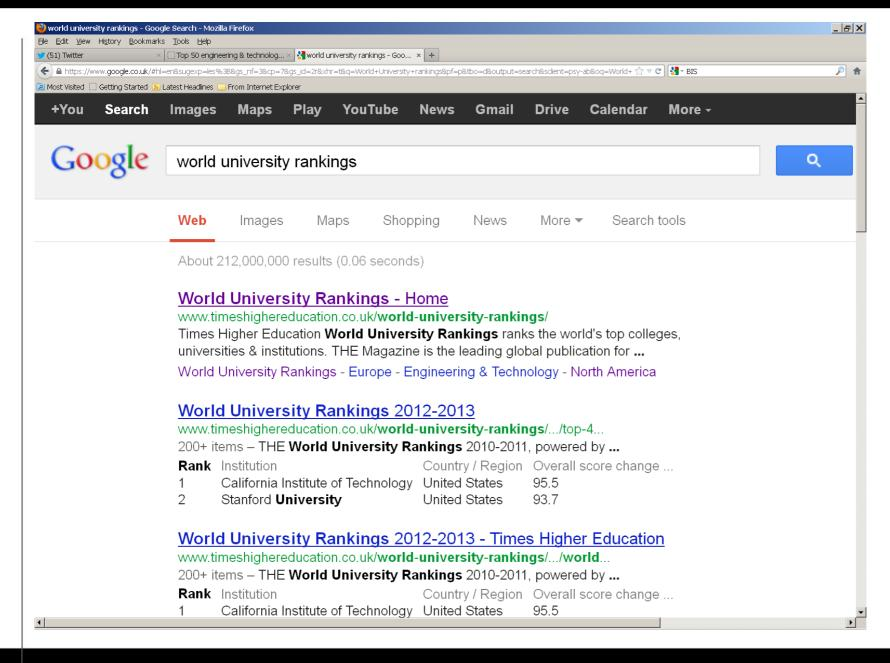










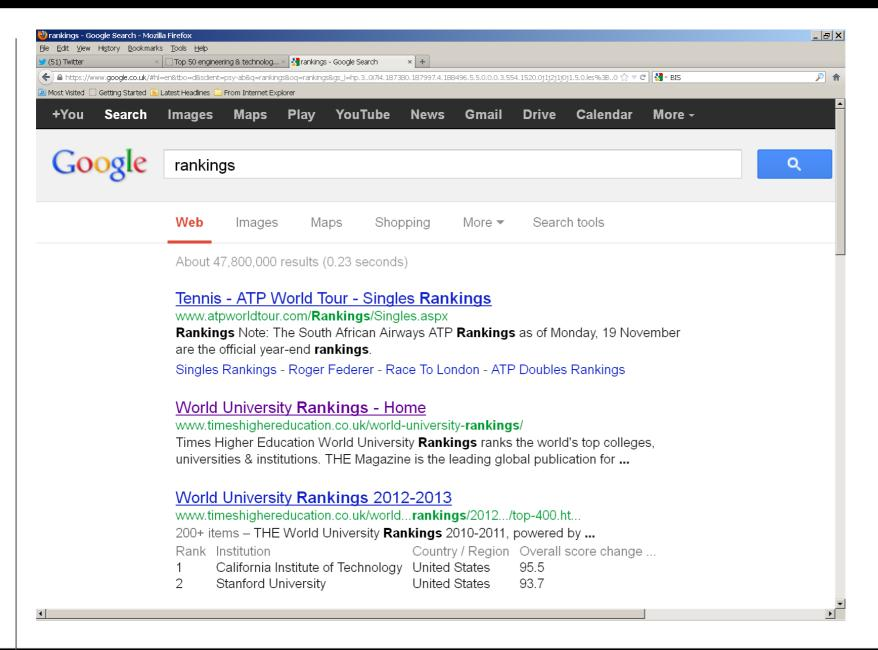





















The results: 2012-13

Rank 2012-13		Rank 2011-12	Institution	
1		1	California Institute of Technology	
=2		4	University of Oxford	
=2		=2	Stanford University	
4	_	=2	Harvard University	
5		7	Massachusetts Institute of Technology	
6		5	Princeton University	
7		6	University of Cambridge	
8		8	Imperial College London	
9		10	University of California, Berkeley	
10	•	9	University of Chicago	












The results 2012-13: Top by region

- 12 ETH Zurich
- 27 University of Tokyo
- 28 University of Melbourne
- 113 University of Cape Town
- 137 Hebrew University of Jerusalem
- 158 University of Sao Paulo














The results 2012-13: Japan

- 27 University of Tokyo (Japan)
- 54 Kyoto University (Japan)
- 128 Tokyo Institute of Technology (Japan)
- 137 Tohoku University (Japan)
- 147 Osaka University (Japan)
- 221 Nagoya University
- **266 Tokyo Metropolitan University**
- 295 Tokyo Medical and Dental University
- 310 University of Tsukuba
- 314 Hokkaido University
- 336 Kyushu University
- 360 Keio University
- 395 Waseda University












The results 2012-13: by country

- 111 US
- 48 UK
- 25 Germany
- 19 Australia
- 19 Canada
- 14 Italy
- 13 Japan
- 13 Netherlands
- 12 France
- 10 Sweden





















The results 2012-13: promotional activity











The results 2012-13: promotional activity





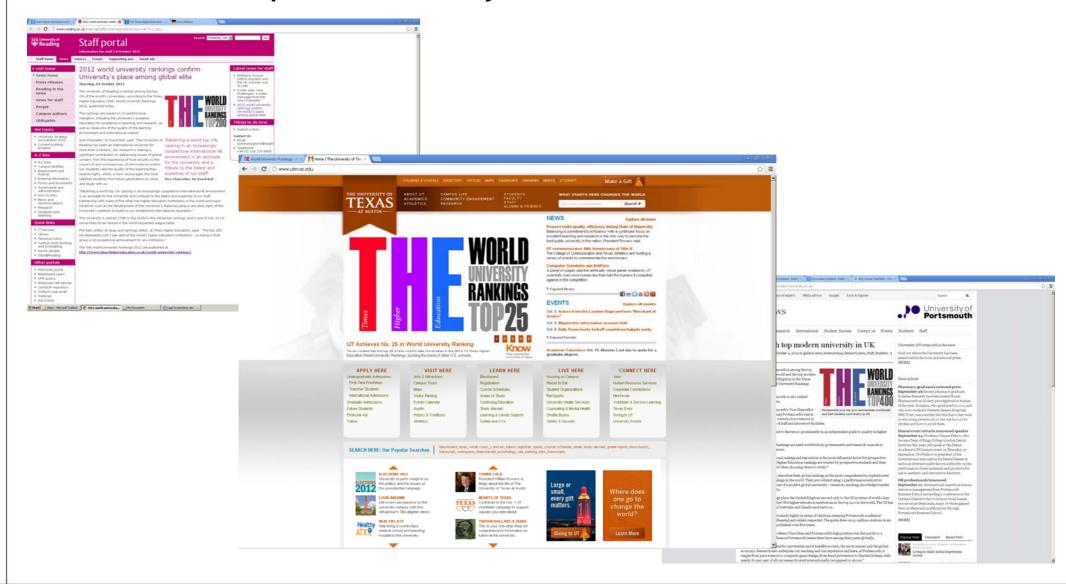








The results 2012-13: promotional activity

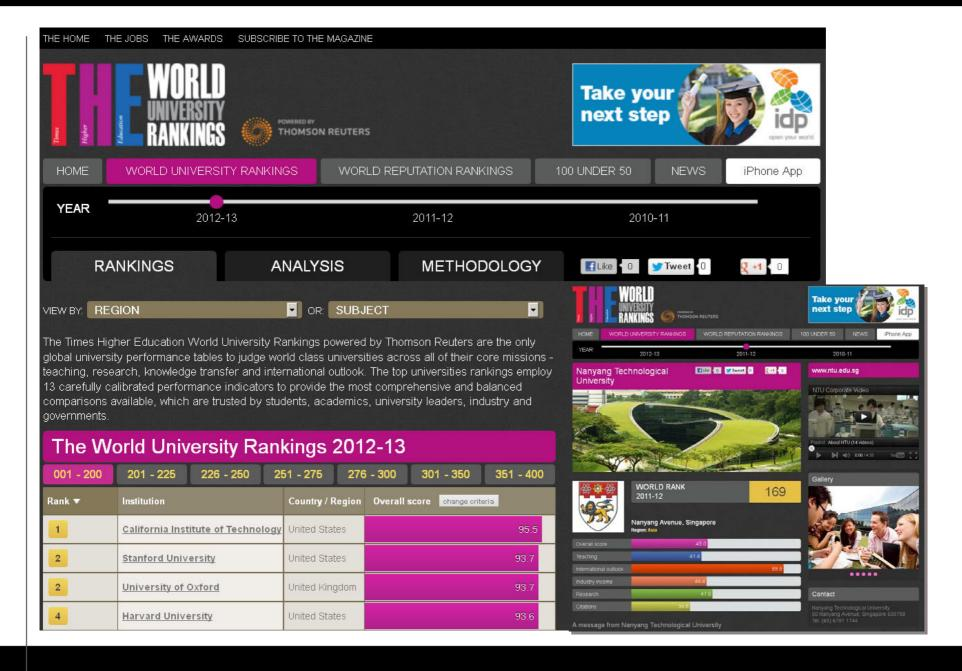




















The results 2012-13: Japan in detail.















THE World University Rankings on the iPhone












THE: the global rankings portfolio



March: World Reputation

Rankings

The *Times Higher Education*World Reputation Rankings
2013 will be launched on **Tuesday 5 March 2013** at
the British Council's Going
Global conference in Dubai.










THE: the global rankings portfolio



April: THE 100 Under 50

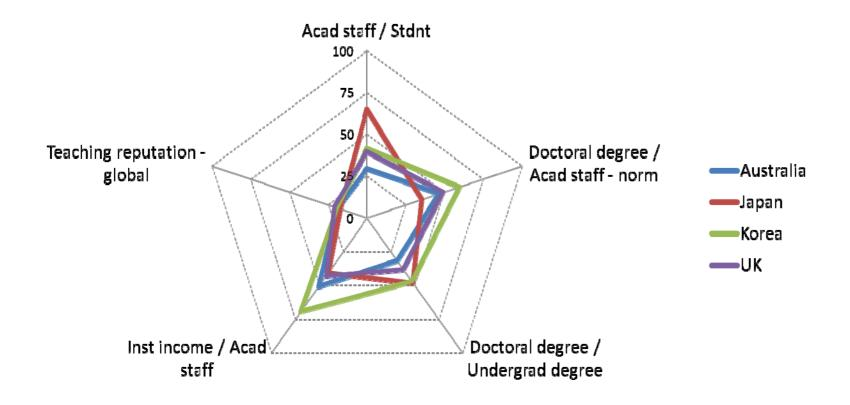








Teaching indicators



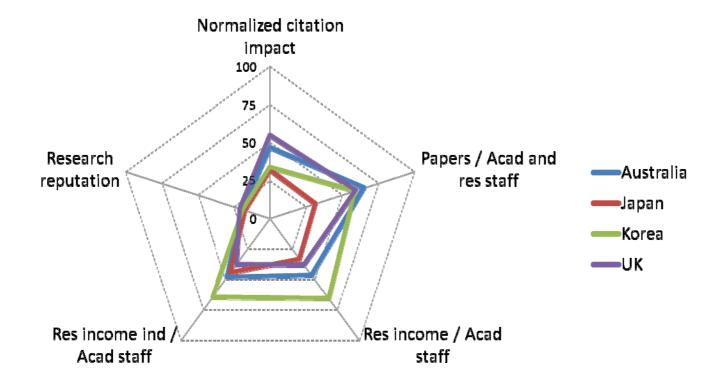








Research indicators



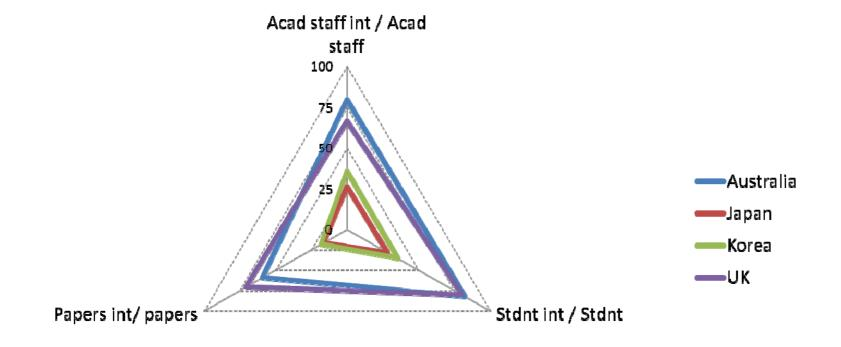








International indicators















SHIFTING POSITIONS IN THE FAST LANE

Country	Number of universities in top 200	Country mean score 2012-13	Total change in rank position 2011-12/ 2012-13	•
US	76	65.6	-494	-6.50
UK	31	60.1	-208	-6.71
Netherlands	12	58.5	334	27.83
Germany	11	55.8	93	8.45
Canada	8	63.1	-45	-5.63
Australia	8	62.1	120	15.00
Switzerland	7	61.6	-106	-15.14
France	7	56.9	-22	-3.14
Japan	5	60.8	-64	-12.80
Sweden	5	59.5	30	6.00
Republic of Korea	4	61.9	94	23.50
Hong Kong	4	60.7	34	8.50
Belgium	4	55.4	27	6.75
Denmark	3	53.5	43	14.33
Israel	3	50.2	-8	-2.67

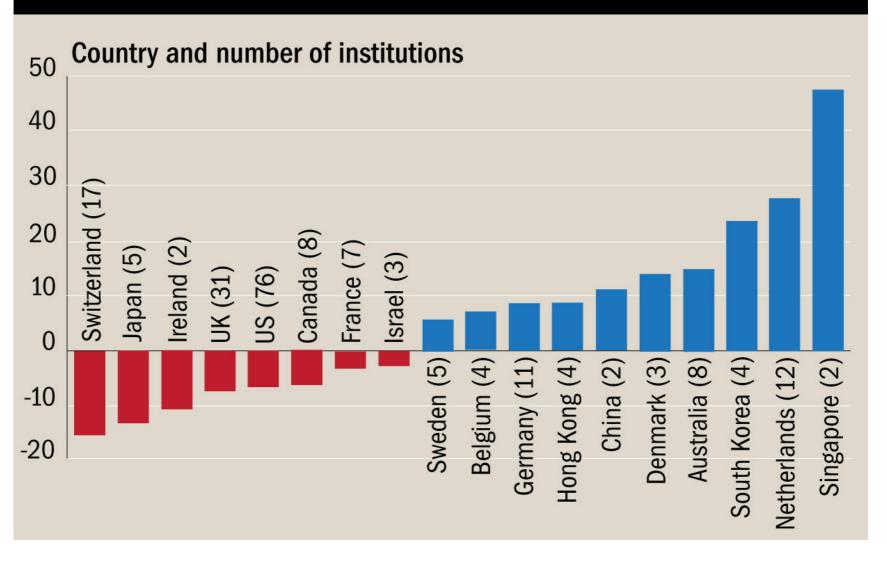








AVERAGE CHANGE IN UNIVERSITY RANKING 2011-12 TO 2012-13

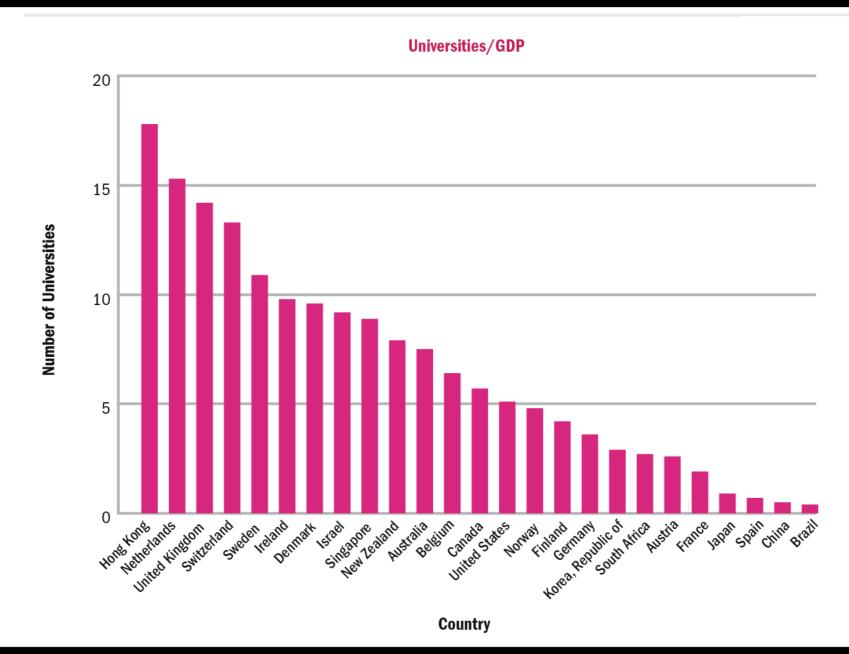




















Thank you!

Phil Baty, Rankings Editor









